# Model: 125ERESC

# **KOHLER**. Power Systems

208-480 V

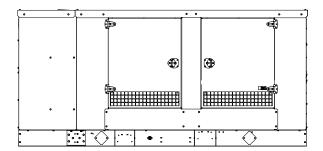
Gas



# EPA-Certified for Stationary Emergency Applications

# **Ratings Range**

60 Hz Standby: kW 91-128 kVA 91-160



#### Standard Features

- Kohler Co. provides one-source responsibility for the generating system and accessories.
- The generator set and its components are prototype-tested, factory-built, and production-tested.
- UL 2200 listing is available.
- CSA approval is available.
- The generator set accepts rated load in one step.
- The 60 Hz generator set engine is certified by the Environmental Protection Agency (EPA) to conform to the New Source Performance Standard (NSPS) for stationary spark-ignited emissions.
- A one-year limited warranty covers all systems and components. Two- and five-year extended warranties are also available.
- Alternator features:
  - The unique Fast-Response<sup>™</sup> X excitation system delivers excellent voltage response and short-circuit capability using a rare-earth permanent magnet (PM)-excited alternator.
  - The brushless, rotating-field alternator has broadrange reconnectability.
- Other features:
  - Kohler® Decision-Maker® 3000 controller. See Controllers on page 3.
  - The electronic, isochronous governor incorporates an integrated drive-by-wire throttle body actuator delivering precise frequency regulation.
- Quick-ship (QS) models with selected features and a five-year basic warranty are available. See your Kohler distributor for details.

# **Generator Set Ratings**

				Natural Gas 130°C Rise Standby Rating		LPG 130°C Rise Standby Rating	
Alternator	Voltage	Ph	Hz	kW/kVA	Amps	kW/kVA	Amps
	120/208	3	60	124/155	430	105/131	364
	127/220	3	60	125/156	410	105/131	344
	120/240	3	60	124/155	373	105/131	316
4R12X	120/240	1	60	91/91	379	91/91	379
	139/240 *	3	60	125/156	376	105/131	316
	220/380 *	3	60	112/140	213	105/131	199
	277/480	3	60	125/156	188	105/131	158
	120/208	3	60	128/160	444	106/133	368
	127/220	3	60	128/160	420	106/133	348
4R13X	120/240	3	60	128/160	385	106/133	319
	120/240	1	60	107/107	446	100/100	417
	139/240 *	3	60	128/160	385	106/133	319
	220/380 *	3	60	124/155	235	106/133	201
	277/480	3	60	128/160	192	106/133	159
4T13X	120/240	1	60	125/125	521	105/105	438

Voltage configuration not available from the factory. Field-adjustable by an authorized service technician.

RATINGS: All three-phase units are rated at 0.8 power factor. All single-phase units are rated at 1.0 power factor. Standby Ratings: Standby rating spply to installations served by a reliable utility source. The standby rating is applicable to varying loads for the duration of a power outage. There is no overload capability for this rating. Ratings are in accordance with ISO-8528-1 and ISO-3046-1. For limited running time and continuous ratings, consult the factory. Obtain the technical information bulletin (TIB-101) on ratings guidelines for the complete ratings definitions. The generator set manufacturer reserves the right to change the design or specifications without notice and without any obligation or liability whatsoever. GENERAL GUIDELINES FOR DERATING: Altitude: Derate 1.3% per 100 m (328 ft.) elevation above 200 m (656 ft.) up to a maximum elevation of 3000 m (9842 ft.). Temperature: Derate 2.0% per 10°C (18°F) temperature above 25°C (77°F) up to 50°C (122°F). For units having enclosures with enclosed silencers, add 5°C (9°F) to the ambient temperature. For dual fuel engines, use the LPG ratings for both the primary and secondary fuels.

# **Alternator Specifications**

Specifications	Alternator
Manufacturer	Kohler
Туре	4-Pole, Rotating-Field
Exciter type	Brushless, Rare-Earth Permanent- Magnet
Leads: quantity, type	
4RX	12, Reconnectable
4TX	4, 120/240
Voltage regulator	Solid State, Volts/Hz
Insulation:	NEMA MG1
Material	Class H
Temperature rise	130°C, Standby
Bearing: quantity, type	1, Sealed
Coupling	Flexible Disc
Amortisseur windings	Full
Voltage regulation, no-load to full-load	± 0.5%
Unbalanced load capability	100% of Rated Standby
	Current
One-step load acceptance	100% of Rating
Peak motor starting kVA:	(35% dip for voltages below)
480 V 4R12X (12 lead)	448 (60 Hz)
480 V 4R13X (12 lead)	540 (60 Hz)
240 V 4T13X (4 lead)	440 (60 Hz)

- NEMA MG1, IEEE, and ANSI standards compliance for temperature rise and motor starting.
- Sustained short-circuit current of up to 300% of the rated current for up to 10 seconds.
- Sustained short-circuit current enabling downstream circuit breakers to trip without collapsing the alternator field.
- Self-ventilated and dripproof construction.
- Vacuum-impregnated windings with fungus-resistant epoxy varnish for dependability and long life.
- Superior voltage waveform from a two-thirds pitch stator and skewed rotor.
- Total harmonic distortion (THD) from no load to full load with a linear load is less than 3.3%.

# **Application Data**

# **Engine**

Engine Specifications	
Manufacturer	PSI
Engine: model, type	Industrial 8.8 L, 4-Cycle,
	Turbocharged
Cylinder arrangement	V-8
Displacement, L (cu. in.)	8.8 (537)
Bore and stroke, mm (in.)	110 x 114 (4.35 x 4.5)
Compression ratio	10.1:1
Piston speed, m/min. (ft./min.)	411 (1350)
Main bearings: quantity, type	5, Bi-Metal Steel and
	Aluminum
Rated rpm	1800
Max. power at rated rpm, NG, kW (HP)	142 (190)
Max. power at rated rpm, LPG, kW (HP)	121 (162)
Cylinder head material	Cast Iron
Piston type and material	Flat Top, Hypereutectic
	Cast Alum.
Crankshaft material	Forged Steel, Induction
	Hardened, Tangential Fillet
Valve (exhaust) material	IntA193 Exh. Inconel
Governor type	Electronic
Frequency regulation, no-load to full-load	Isochronous
Frequency regulation, steady state	±0.5%
Frequency	Fixed
Air cleaner type, all models	Dry

#### **Exhaust**

Exhaust System	
Exhaust manifold type	Dry
Exhaust flow at rated kW, m <sup>3</sup> /min. (cfm)	21.1 (745)
Exhaust temperature at rated kW, dry	
exhaust, °C (°F)	649 (1200)
Maximum allowable back pressure,	
kPa (in. Hg)	10.2 (3.0)
Exhaust outlet size at engine hookup	See ADV drawing

# **Engine Electrical**

Engine Electrical System	
Ignition system	Individual Coil
	Near Plug Ignition
Battery charging alternator:	
Ground (negative/positive)	Negative
Volts (DC)	12
Ampere rating	70
Starter motor rated voltage (DC)	12
Battery, recommended cold cranking	
amps (CCA):	
Qty., rating for -18°C (0°F)	One, 630
Battery voltage (DC)	12
FireI	

#### Fuel

Fuel System	
Fuel type	Natural Gas, LPG, or
	Dual Fuel
Fuel supply line inlet	1.5 NPTF
Natural gas fuel supply pressure, kPa	
(in. H <sub>2</sub> O)	1.74-2.74 (7-11)
LPG vapor withdrawal fuel supply	
pressure, kPa (in. H <sub>2</sub> O)	1.24-2.74 (5-11)
Dual fuel engine, LP vapor withdrawal	
fuel supply pressure, kPa (in. H <sub>2</sub> O)	1.24 (5)

Fuel Composition Limits *	Nat. Gas	LPG
Methane, % by volume	90 min.	1.2 max.
Ethane, % by volume	4.0 max.	10 max
Propane, % by volume	1.0 max.	96 max.
Propene, % by volume	0.1 max.	3 max.
C <sub>4</sub> and higher, % by volume	0.3 max.	3 max.
Sulfur, ppm mass	25 max.	25 max.
Lower heating value,		
MJ/m <sup>3</sup> (Btu/ft <sup>3</sup> ), min.	33.2 (890)	78.8 (2116)

Fuels with other compositions may be acceptable. If your fuel is outside the listed specifications, contact your local distributor for further analysis and advice.

# **Application Data**

#### Lubrication

Lubricating System	
Туре	Full Pressure
Oil pan capacity, L (qt.)	8.0 (8.5)
Oil pan capacity with filter, L (qt.)	8.5 (9.0)
Oil filter: quantity, type	1, Cartridge

## Cooling

Radiator System	
Ambient temperature, °C (°F)	45 (113)
Engine jacket water capacity, L (gal.)	13.4 (3.54)
Radiator system capacity, including	
engine, L (gal.)	27.6 (7.3)
Engine jacket water flow, Lpm (gpm)	125 (33)
Heat rejected to cooling water at rated	
kW, dry exhaust, kW (Btu/min.)	73.5 (4184)
Heat rejected to engine oil at rated kW,	
kW (Btu/min.)	1.2 (67.5)
Water pump type	Centrifugal
Fan diameter, including blades, mm (in.)	660 (26)
Fan, kWm (HP)	8.9 (12.0)
Max. restriction of cooling air, intake and	
discharge side of radiator, kPa (in. H <sub>2</sub> O)	0.125 (0.5)

# **Operation Requirements**

Air Requirements	
Radiator-cooled cooling air, m <sup>3</sup> /min. (scfm)†	306 (10800)
Combustion air, m <sup>3</sup> /min. (cfm)	6.9 (244)
Heat rejected to ambient air:	
Engine, kW (Btu/min.)	21.6 (1230)
Alternator, kW (Btu/min.)	15.7 (893)
† Air density = 1.20 kg/m <sup>3</sup> (0.075 lbm/ft <sup>3</sup> )	

Fuel Consumption‡	Standby Rating		
Natural Gas, m <sup>3</sup> /hr. (cfh) at % load			
100%	42.8 (1511)		
75%	34.1 (1204)		
50%	25.2 (890)		
25%	16.5 (583)		
0%	6.8 (240)		
LPG, m <sup>3</sup> /hr. (cfh) at % load			
100%	17.7 (626)		
75%	13.4 (473)		
50%	9.5 (334)		
25%	5.9 (209)		
0%	2.7 (95)		

‡ Nominal fuel rating: Natural gas, 37 MJ/m³ (1000 Btu/ft³) LPG, 93 MJ/m³ (2500 Btu/ft³)

LPG conversion factors:

 $8.58 \text{ ft.}^3 = 1 \text{ lb.}$   $0.535 \text{ m}^3 = 1 \text{ kg.}$  $36.39 \text{ ft.}^3 = 1 \text{ gal.}$ 

## Controller



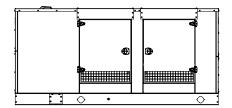
#### Decision-Maker® 3000 Controller

Provides advanced control, system monitoring, and system diagnostics for optimum performance and compatibility.

- Digital display and menu control provide easy local data access
- Measurements are selectable in metric or English units
- Remote communication through a PC via network or serial configuration
- Integrated hybrid voltage regulator with ±0.5% regulation
- Built-in alternator thermal overload protection

Refer to G6-100 for additional controller features and accessories.

## **Sound Enclosure**



- Sound level (8 point logarithmic average) at 7 m (23 ft.) with full load: 73 dB(A).
- Sound level compared to competitor ratings with no load: 70 dB(A).\*
- Sound attenuating enclosure uses acoustic insulation that meets
   UL 94 HF1 flammability classification and repels moisture absorption.
- Vertical air inlet and outlet discharge with 90 degree bends to redirect air and reduce noise.
- Internal-mounted critical silencer and flexible exhaust connector.
- Skid-mounted, steel (standard) or aluminum (optional) construction with hinged doors.
- Fade-, scratch-, and corrosion-resistant Kohler<sup>®</sup> Cashmere Power Armor<sup>™</sup> textured e-coat paint.
- Lockable, flush-mounted door latches.
- Certified to withstand 241 kph (150 mph) wind load rating (aluminum enclosures only).
- \* Lowest of 8 points measured around the generator. Sound levels at other points around generator may be higher depending on installation parameters.

KOHLER CO., Kohler, Wisconsin 53044 USA Phone 920-457-4441, Fax 920-459-1646 For the nearest sales and service outlet in the US and Canada, phone 1-800-544-2444 KOHLERPower.com Kohler Power Systems Asia Pacific Headquarters 7 Jurong Pier Road Singapore 619159 Phone (65) 6264-6422, Fax (65) 6264-6455

Additional Standard	<b>Features</b>
---------------------	-----------------

- Alternator Protection
- Battery Rack and Cables
- Electronic, Isochronous Governor
- Gas Fuel System (includes fuel mixer, electronic secondary gas regulator, gas solenoid valve, and flexible fuel line between the engine and the skid-mounted fuel system components)
- Integral Vibration Isolation
- Local Emergency Stop Switch
- Oil Drain Extension
- Operation and Installation Literature
- Steel Sound Enclosure
- Three-Way Exhaust Catalyst

Available Options				
	Approvals and Listings CSA Approval UL 2200 Listing			
_	Enclosure Aluminum Sound Enclosure			
0	Fuel System Dual Fuel NG/LPG (automatic changeover) Flexible Fuel Line (required when the generator set skid is spring mounted)			
	Gas Filter LP Liquid Withdrawal (vaporizer)			

Second	Gas	Solenoid	d Valve

Control	۵r	

#### ☐ Common Fault Relay

- ☐ Communication Products and PC Software
- Input/Output Module
- ☐ Remote Annunciator Panel
- ☐ Remote Emergency Stop
- Run Relay

## **Cooling System**

- ☐ Block Heater, 1800 W, 110-120 V
- Block Heater, 2000 W, 190-240 V
  - [recommended for ambient temperatures below 10°C (50°F)]

#### **Electrical System**

- ☐ Alternator Strip Heater
- Battery
- Battery Charger, Equalize/Float Type
- Battery Heater
- ☐ Line Circuit Breaker (NEMA1 enclosure)
- ☐ Line Circuit Breaker with Shunt Trip (NEMA1 enclosure)

#### Miscellaneous

- Air Cleaner Restrictor Indicator
   Crankcase Ventilation (CCV) Heater
   [recommended for ambient temperatures below 0°C (32°F)]
- ☐ Engine Fluids Added
- Rated Power Factor Testing
- Rodent Guards

#### Literature

- ☐ General Maintenance
- □ Overhaul
- Production

#### Warranty

- 2-Year Basic
- 5-Year Basic
- **∃** 5-Year Comprehensive

#### **Other Options**

_	
ā	
_	
_	
Ħ.	

#### **Dimensions and Weights**

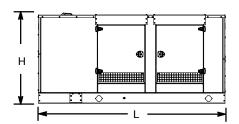
Overall Size, L x W x H, mm (in.) : 3526 x 1153 x 1724 (139 x 45.4 x 67.9)

Weight, wet, kg (lb.):

With steel sound enclosure 1758 (3876)
With aluminum sound enclosure 1592 (3509)

Weight includes generator set with the 4R or 4T alternator, engine fluids, sound enclosure, and silencer.





NOTE: This drawing is provided for reference only and should not be used for planning installation. Contact your local distributor for more detailed information.

DISTRIBUTED BY:		